

### AGES 8+ 25966/19495 Asst

Before assembly and playing, please read instructions. Please keep these instructions for future reference.

BB-60 Stamina Earth Virgo™ GB145BS



FACE BOLT<sup>TM\*</sup>



**ENERGY RINGTM\*** 



FUSION WHEELTM\*



SPIN TRACKTM\*

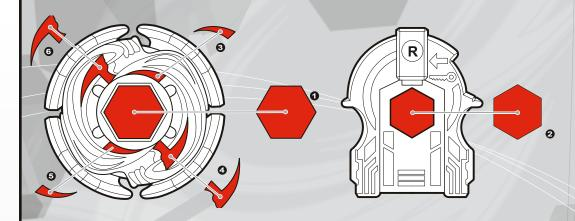
PERFORMANCE TIPTM\*

# **A** WARNING:

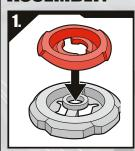
Do not use Beyblade™ tops or Beystadium™ (sold separately) on tables or other elevated surfaces.

# **APPLY LABELS AS SHOWN**

Remove temporary decals and apply permanent decals as shown.



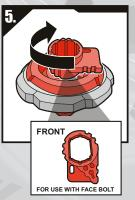
# **ASSEMBLY:**

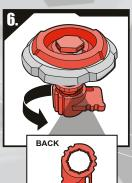






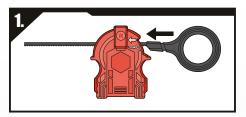


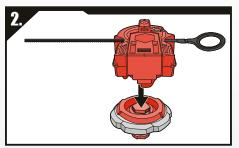


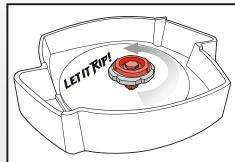


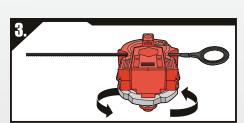


### **TO LAUNCH:**









For use with Beystadium Arena™. (Sold separately.)
Not compatible with Non-Metal Fusion or Electronic Beyblade™ tops and launching systems.
†Web Site Available for a Limited Time



### **BATTLE TIPS:**

**Collect.** Each type of top (attack, defense, stamina, balance) performs differently, so it's good to have different types. That way, you are ready to battle any top.

#### **Customize.**

Customizing your tops will make them perform differently. Experiment and see how to enhance their performance by switching parts.

- What kind of top does your opponent have, and what will be the best way to defeat it? Do you
  need an attack top or one with stamina? Is a defense top your best option, or a top with balance?
- What kind of stadium are you using? Familiarize yourself with the different types of stadiums, so
  you will know which kind of top will work best in it.
- Learn more at www.BeyBladeBattles.com!<sup>†</sup>

### Compete.

Figure out what type of top you're battling so you can choose the best top and strategy to win.

# **Continue the battle at BeyBladeBattles.com!**

### TRIPLE SHOT BATTLES:

### You and your opponent battle 3 Beyblade tops!

- Assemble your tops.
- Decide the order in which you'll battle them.
- Complete 3 battles.
- The player who wins 2 out of 3 battles is the winner.



